
# **CS420 Assignment 2 Hints**

# Simulating a Roller Coaster



# Spline

# Catmull-Rom Spline Matrix

$$\begin{bmatrix} x & y & z \end{bmatrix} = \begin{bmatrix} u^3 & u^2 & u & 1 \end{bmatrix} \begin{bmatrix} -s & 2-s & s-2 & s \\ 2s & s-3 & 3-2s & -s \\ -s & 0 & s & 0 \\ 0 & 1 & 0 & 0 \end{bmatrix} \begin{bmatrix} x_1 & y_1 & z_1 \\ x_2 & y_2 & z_2 \\ x_3 & y_3 & z_3 \\ x_4 & y_4 & z_4 \end{bmatrix}$$
  
basis control matrix

# **Display splines in OpenGL**

- Method 1(basic): brute force
  - u = 0, 0.01, 0.02, 0.03, ..., 1
  - Fixed even steps of u does not mean even steps of x
  - Line length will vary over the curve
- Method 2(extra): recursive subdivision

#### **Recursive Subdivision**

• Method 2: recursive subdivision - vary step size to draw short lines

```
Subdivide(u0,u1,maxlinelength)
umid = (u0 + u1)/2
x0 = F(u0)
x1 = F(u1)
if |x1 - x0| > maxlinelength
Subdivide(u0,umid,maxlinelength)
Subdivide(umid,u1,maxlinelength)
else drawline(x0,x1)
```

- Variant on Method 2 subdivide based on curvature
  - replace condition in "if" statement with straightness criterion
  - draws fewer lines in flatter regions of the curve

### Ground


- A large plane
- Texture-mapped
   ImageIO library
   can load texture
   images



# Sky

- Texture-mapped
- Basic: Use a cube
  - Not realistic
- Extra: e.g. A dome





http://www.flipcode.com/archives/Sky\_Domes.shtml

### **Move Camera**

- Camera points along the tangent vector of the curve
  - $t(u) = unit(p'(u)) = unit([3u^2 2u 1 0] M C).$
- How to find an "up" vector for the camera?
  - Camera orientation should be continuous

## **Coordinate Transitions**

 Establish a local coordinate system for each point on the curve

T, N, B

- Initialization: T0, N0, B0
  - u = 0 => T0
  - Pick an arbitrary V. N0 = unit(T0 x V) and B0 = unit(T0 x N0). This guarantees T0, N0, B0 perpendicular to each other.

## **Coordinate Transitions**

- Next view: T1, N1, B1
  - Move u or x ahead, compute T1 based on new u
  - $N1 = unit(B0 \times T1)$  and  $B1 = unit(T1 \times N1)$
- T2, N2, B2, ...
- Make camera "up" vector to be N or B
- Guarantee camera orientation changes
   continuously

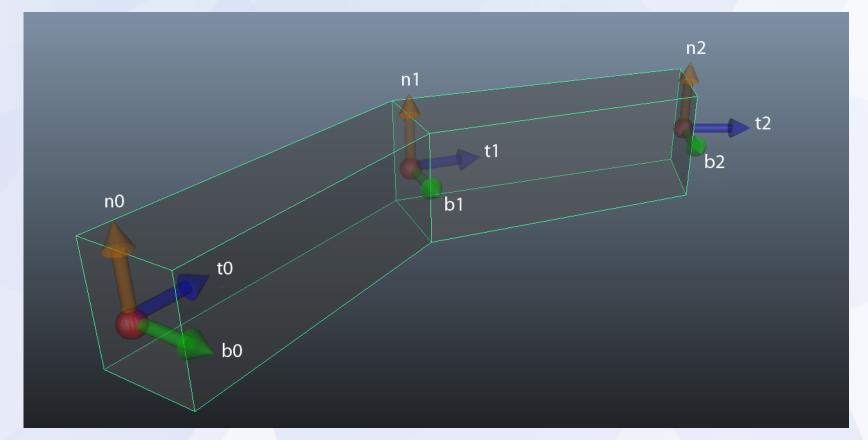
### Speed of the camera

- Basic: fixed steps of u
- Extra: realistic in terms of gravity

$$u_{new} = u_{current} + (\Delta t) \frac{\sqrt{2g(h_{max} - h)}}{\left\|\frac{dp}{du}\right\|}$$

Derive the equation above for extra credit

## **Rail Cross-section**



Other shapes are also allowed. e.g. A circle or ellipse.

# **Animation Requirement**

- Do not exceed 1000 frames
- Frame rate: 15fps

- Start as soon as possible
- Have fun!

